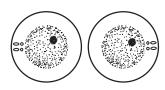
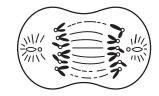
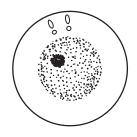
## **Stages of Mitosis**

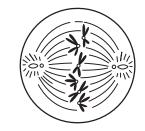
Label each diagram of a stage of mitosis in an animal cell with the proper number and name.

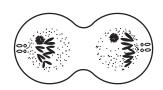




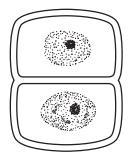




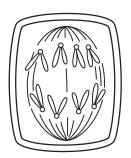


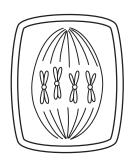


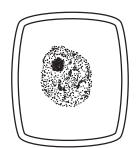
Label each diagram of mitosis in a plant cell with the proper number and name.

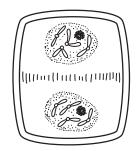












© Carson-Dellosa • CD-104643